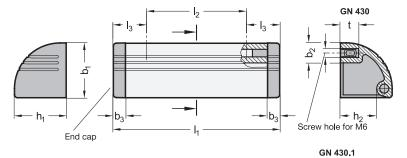
GN 430.1

with Lettering Block

Ledge Handles

Aluminum Handle Profile, Plastic End Cap














Metric table



Dimensions in: millimeters / inches

l ₁	b ₁	b ₂	b ₃	h ₁	h ₂	l ₂ Screw area	l ₃	t
110 4.33	36 1.42	13 0.51	8 0.31	34 1.34	24 0.94	66 2.60	22 0.87	12 0.47
130 5.12	36 1.42	13 0.51	8 0.31	34 1.34	24 0.94	86 3.39	22 0.87	12 0.47
150 5.91	36 1.42	13 0.51	8 0.31	34 1.34	24 0.94	106 4.17	22 0.87	12 0.47
200 7.87	36 1.42	13 0.51	8 0.31	34 1.34	24 0.94	156 6.14	22 0.87	12 0.47
250 9.84	36 1.42	13 0.51	8 0.31	34 1.34	24 0.94	206 8.11	22 0.87	12 0.47
300 11.81	36 1.42	13 0.51	8 0.31	34 1.34	24 0.94	256 10.08	22 0.87	12 0.47
400 15.75	36 1.42	13 0.51	8 0.31	34 1.34	24 0.94	356 14.02	22 0.87	12 0.47
500 19.69	36 1.42	13 0.51	8 0.31	34 1.34	24 0.94	456 17.95	22 0.87	12 0.47

Specification



Handle profile

Aluminum

- Powder coated
- Black, RAL 9005, textured finish
- · Anodized finish, natural color



End caps

Plastic, Polyamide (PA)

Black-gray

GN 430.1

Lettering block

Insert groove supplied with:

- Paper strip 200 g/m2, 19.5 mm width bright white, age-resistant
- · PVC hard film
- Transparent

RoHS

On request

- · Special lengths
- · Various inch and metric size fasteners and kit packaging

A typical field of application for ledge handles GN 430 and GN 430.1 are doors of protective enclosures on machines and devices. They are also suitable as drawer handles.

The screw channel for M6 screws allows any number of mounting screws at any position within the dimension l₂.

The aluminum profile is available in any length, and the end caps are also available individually. Special lengths can be delivered even in relatively small quantities.

For ledge handles GN 430.1 with lettering block, only one end cap is mounted when delivered, so that

the supplied paper / film strip can be labeled and pushed into the groove provided.

Technical Information Page Assembly Instructions / Application Examples QVX

How to order (Without lettering block) GN 430-200-EL		Length I ₁
		Finish

How to order (With lettering block)	1	Length I ₁
GN 430.1-200-EL		Finish



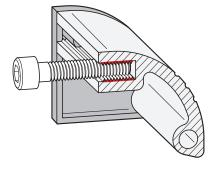
Information on Mounting with a Screw Channel

Thanks to the screw channel which runs all the way through, any number of screws with standard thread M6 can be placed in any locations within the screw area l2. Please note the following guide values:

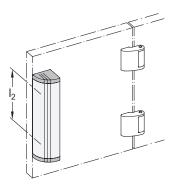
• Minimum screw-in depth: · Max. load (screw)

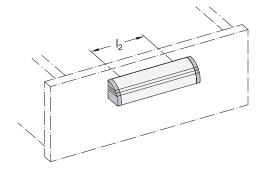
0.39" (10 mm) 90 lbf (400 N)

• Max. tightening torque: 4 Nm



Application Examples





Information on Ledge Handles GN 430.1 with Lettering Block

A ZIP file with various templates (Word ®, Open Office, PDF) is provided at www.jwwinco.com/service, which can be used to create labels. The paper strip also serves as a carrier for common lettering tapes up to 18 mm in width.

